

## **AIR PREPARATION UNITS**

#### FRL MODULAR Series FRLM1A

Cat No FRLM1A - 01 - B

### FRL MODULAR WITH INTERNAL AUTODRAIN - 3/8, 1/2, 3/4, 1"

Individual Filter - Regulator combination & Lubricator units easily removable / mountable without disturbing the pipe line

#### **Features**

- ☐ Modular type for easy and fast maintenance
- Suitable for wall mounting
- □ Filter Bronze filtering element
  - Separator and shield for efficient moisture separation

Internal Autodrain - Float type, no electrical connections required.

- Manual drain is also provided / possible.
- Provision for drain tube connection, to take the condensate away from the unit, to keep the working

area clean.

- Regulator Diaphragm operated, relieving type
  - Pressure compensated by balanced poppet
  - Flow compensated (with venturi) for faster response.
  - Non raising 'Press to lock' adjusting knob for locking

at any set pressure

- ☐ Lubricator Fog / Mist type Lubricator
  - Fine adjustment of lubrication
  - Lubrication proportional to flow
- □ Steel bowl guard, bayonet type on FRLM14, FRLM15 & FRLM17 models
- Good flow and regulating characteristics



### **Technical Specifications**

Model	FRLM14A	FRLM15A	FRLM17A	FRLM17A		
Medium	Compressed air					
Port size	G3/8	G1/2	G3/4	G1		
Pressure gauge port size	G1/8	G1/8	G1/4	G1/4		
Flow rate <sup>@</sup> (Its / min)	2000 3500 3500		3500	5000		
Operating pressure (bar)	2 - 10					
Regulating pressure range # (bar)	0.2 - 2, 0.2 - 4, 0.5 - 7, 0.5 - 10 (Standard)					
Ambient / Medium temperature	5° - 50° C					
Filteration # (µm)	1, 5, 25, 40 (standard), 50, 100					
Min operating flow (lts / min)	40	45	50	50		
Bowl capacity Filter (ml) (at maximum condensate level)	32	44	165	165		
Bowl capacity Lubricator (ml) (at maximum oil level)	57	152	200	200		
Recommended oil	ISO VG 32 (Servo System 32)					
Bowl material	Polycarbonate					
Installation	Any position for Regulator. Vertical for Filter and Lubricator					
Materials of construction	Aluminium, Bronze, Brass, Steel, Acetal, Polycarbonate, SS, Nitrile					
Optional accessories *	Pressure gauge					
Weight (Kg)	1.58	2.84	4.93	4.87		

<sup>@</sup> Supply pressure 7 bar , Set pressure 6 bar , Pressure drop  $\Delta$  p = 1bar ( For standard models )

<sup>#</sup> For details see " How to order "

<sup>\*</sup> For details refer optional accessories Cat No APA - 01 - C

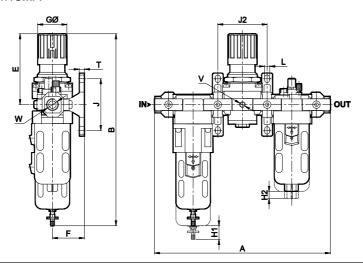


# **AIR PREPARATION UNITS**

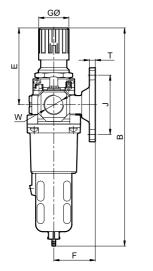
#### FRL MODULAR Series FRLM1A

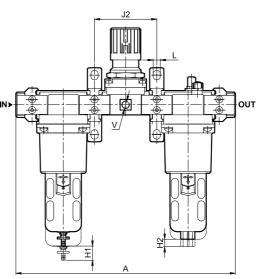
Cat No FRLM1A - 01 - B

#### Model FRLM14...A, FRLM15...A



#### Model FRLM17...A





Model	w	٧	Α	В	E	F	GØ	J	L	Т	J2	H1	H2
FRLM14A	G3/8	G1/8	250	272	95	45	40	70	7	7	69	55	45
FRLM15A	G1/2	G1/8	305	335	125	55	51	90	9	9	86	80	45
FRLM17A	G3/4	G1/4	370	368	130	70	51	100	12	10	105	80	45
FRLM17A	G1	G1/4	370	368	130	70	51	100	12	10	105	80	45

#### **Precautions**

- 1. Note the direction of flow before installation and connect piping accordingly.
- 2. Flush pipings for dirt, dust, rust and other foreign particles.
- 3. Install in clean atmosphere.
- 4. Nipples of taper threads ( R ) to be used with teflon tape. Ensure teflon tape doesnot enter the unit during tightening. Nipples of straight threads ( G ) to be used with sealing washer.
- 5. Polycarbonate bowls may get damaged and possibly fail if exposed to synthetic oils, thinner, solvents, trichloroethylene, kerosene or other aromatic hydrocarbons.

### **Pressure Setting**

Pull the knob and adjust by turning the knob clockwise to increase the pressure. Push the knob back to its locked position. ( Turning the knob counter clockwise will reduce the pressure )

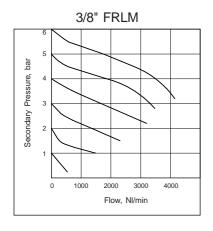


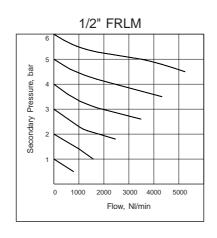
## **AIR PREPARATION UNITS**

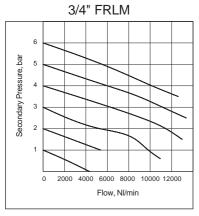
#### FRL MODULAR Series FRLM1A

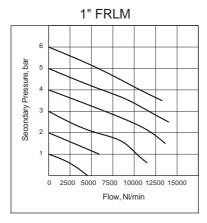
Cat No FRLM1A - 01 - B

## Flow Graphs





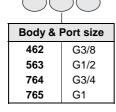


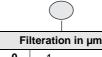


Flow graphs are for 40µm filterations only


#### How to order

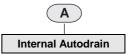






0	- 1
1	- 5
2	- 25
3	- 40 (Standard)
4	- 50
5	- 100





Ordering example : Filter Regulator Lubricator Modular - 3/8 ( with G3/8 port size ) with 5µm Filter and pressure range 0.5 - 7 bar with Internal Autodrain: Ordering No: FRLM146213-A

If ordered as 3/8 FRLM with Internal Autodrain, our standard model FRLM146234-A, with 40µm Filter and pressure range 0.5 - 10 with Internal Autodrain will be supplied.